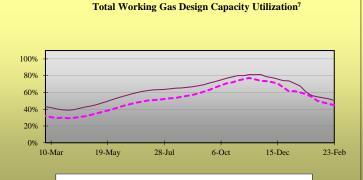

Archer Financial Services

Weekly Natural Gas Report												
EIA STATISTICS ¹												
	REPORTED GAS IN STORAGE							DAILY WITHDRAWAL/INJECTION				
Week						2023	Week	2022	Week		Week	
Ending	South Central ²	East ³	Midwest ⁴	Mountain ⁵	Pacific ⁶	Total	Change	Total	Change	2023	Change	2022
2-Feb	916	568	689	183	228	2584	(75)	2366	(217)	(10.71)	17.43	(31.00)
9-Feb	936	532	662	178	222	2530	(54)	2266	(100)	(7.71)	3.00	(14.29)
16-Feb	944	505	631	173	217	2470	(60)	2195	(71)	(8.57)	(0.86)	(10.14)
23-Feb-24	935	453	600	169	217	2374	(96)	2114	(81)	(13.71)	(5.14)	(11.57)
1-Mar								2030	(84)			(12.00)
8-Mar								1972	(58)			(8.29)
15-Mar								1900	(72)			(10.29)

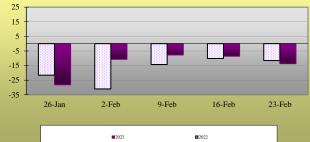


- Current Year

---- Previous Year



Daily Withdrawal/Injection Rate



RIG COUNTS 8							
Producing:	Oil	Natural Gas	Misc.	US Total	Percentage Oil	Percentage Gas	
Latest Week	503	120	3	626	80.4%	19.2%	
Prior Week	497	121	3	621	80.0%	19.5%	
Year Ago	600	151	2	753	79.7%	20.1%	
HEATING DEGREE DAY SUMMARY ⁹							

For the week ending 24-Feb-2024							
	Latest		Percent of				
City	Week	Normal	Normal				
BOSTON	227	230	98.7%				
NEW YORK	201	207	97.1%				
WASHINGTON	177	176	100.6%				
CHICAGO	252	256	98.4%				
MINNEAPOLIS	300	302	99.3%				
DALLAS	96	101	95.0%				
OKLAHOMA CITY	147	149	98.7%				
DENVER	226	214	105.6%				
SEATTLE	147	148	99.3%				

¹ Statistics as reported by the Energy Information Agency. All figures in Billions of Cubic Feet unless otherwise noted.

² South Central region includes TX, OK, KS, LA, MS and AL

³ East region includes all Atlantic Coast states, including OH, PA, VT, and WV

⁴ Midwest region includes MN, IA, MO, WI, IL, MI, IN, KY and TN

 $^{\rm 5}$ Mountain region includes ID, NV, MT, WY, UT, AZ, ND, SD, NE, CO, and NM

⁶ Pacific region includes WA, OR, and CA

⁷ Reported Gas in Storage as a percentage of Working Gas Design Capacity. For explanation of Working Gas Design Capacity see: www.cia.gov/naturalgas/storagecapacity/

⁸ As Reported By Baker-Hughes. Miscellaneous includes wells drilling for both Oil and Gas.

⁹ Heating Degree Days given during winter months, Cooling Degree Days over Summer months. Changeover is as appropriate.

The information and comments contained herein are provided as general commentary of market conditions and are not and should not be interpreted as trading advice or recommendation. The information and comments contained herein are not and should not be interpreted to be predictive of any future market event or condition. The information and comments contained herein is provided by ADM Investor Services, Inc. and not Archer Daniels Midland Company. Copyright © ADM Investor Services, Inc.