



WEDNESDAY MORNING MARCH 08, 2023 LIVESTOCK REPORT

Chris Lehner, Senior Livestock Analyst | 312.242.7942 | chris.lehner@admis.com

CATTLE

DAILY CATTLE SLAUGHTER

 MARCH 07, 2023
 127,000

 WEEK AGO
 126,000

 YEAR AGO
 124,000

 WEEK TO DATE
 252,000

 SAME PERIOD LAST WEEK
 250,000

 SAME PERIOD LAST YEAR (ACT)
 246,000

BOXED BEEF 2:00 PM CHOICE SELECT **CURRENT CUTOUT VALUES:** 287.93 277.49 **CHANGE FROM PRIOR DAY:** (2.27)1.02 **CHOICE/SELECT SPREAD:** 10.44 **TOTAL LOAD COUNT (CUTS, TRIMMINGS, GRINDS)** 105 **5 DAY SIMPLE AVERAGE:** 288.96 277.32

CME BOXED BEEF INDEX ON 03/06/2023 WAS \$287.02 UP 7 CENTS FROM PREVIOUS DAY.

2:00 PM MARCH 07, 2023

,		
PRIMAL RIB	460.22	423.66
PRIMAL CHUCK	230.99	228.43
PRIMAL ROUND	226.75	227.08
PRIMAL LOIN	402.44	377.16
PRIMAL BRISKET	213.49	211.30
PRIMAL SHORT PLATE	206.57	206.57
PRIMAL FLANK	168.34	165.32

ADMIS.com | 312.242.7000 | Chicago | New York | London | Hong Kong | Singapore | Taipei | Shanghai

2:00 PM MARCH 06, 2023		
PRIMAL RIB	467.14	417.40
PRIMAL CHUCK	231.17	228.78
PRIMAL ROUND	227.08	228.24
PRIMAL LOIN	409.36	374.85
PRIMAL BRISKET	214.00	210.00
PRIMAL SHORT PLATE	204.39	204.39
PRIMAL FLANK	168.99	166.48

LOAD COUNT AND CUTOUT VALUE SUMMARY

Date	Choice	Select	Trim	Grinds	Total	600-900	600-900
03/06	53	14	18	8	94	290.20	276.47
03/03	55	10	5	7	77 FRIDAY	289.32	276.86 FRIDAY
03/02	77	9	0	14	101	288.50	277.58
03/01	72	12	4	11	100	287.83	276.43
02/28	55	13	18	12	97	288.95	279.25

National Boxed Beef Cuts - Negotiated Sales **

FOB Plant basis negotiated sales for delivery within 0-21 day period. Prior days sales after 1:30pm are included

Choice Cuts	72.62 loads	2,904,849 pounds
Select Cuts	16.04 loads	641,627 pounds
Trimmings	0.00 loads	0 pounds
Ground Beef	16.62 loads	664,888 pounds

Trade volume was moderately active Tuesday. Most of the trade concentrated on rolling out of April into June. The stock market was down bringing cattle futures off morning highs. Traders continue to bull spread April and June.

Feedlots are asking \$167.00 to \$168.00. Boxed beef prices are up from last week but have begun to slow down. Easter is April 9th and there could be a push for rib primals and loin primals.

Slaughter last week was up 11,000 head at 629,000 but it is a light week. Year to date slaughter is down 153,000 head.

As of Monday no cash cattle sold. Packers are killing less cattle to keep margins up but killing fewer cattle is making fixed cost a greater expense.

ADMIS.com | 312.242.7000 | Chicago | New York | London | Hong Kong | Singapore | Taipei | Shanghai

========

So much for strong beef exports Net sales for week ending February 23rd were down to 8,100 MT with Japan biggest buyer taking just 2600 MT, Taiwan second at 2300MT and China down to 1500MT

Week ending February 23, 2023 beef net sales were 8,100 MT. Week ending February 16, 2023 beef net sales were 15,400 MT. Week ending February 9, 2023, beef net sales were 28,100 MT.

National Weekly Fed Cattle Comprehensive Report February 21, 2023

As of March 7, 2023 dressed steer and heifer carcasses averaged 870.3 pounds up 2.0 pounds from previous week and 13.7 pounds less than a year ago. The grading percent as of 3/7/23 was 84.9% compared to previous week at 85.2%.

A year ago as of March 8, 2022 dressed steer and heifer carcasses averaged 884.0 pounds and grading percent was 84.3%. A year ago the grading percent was 84.3%.

https://www.ams.usda.gov/mnreports/ams 2700.pdf

***NATIONAL DAILY DIRECT CATTLE 03/07/23
5 DAY ACCUMULATED WEIGHTED AVG

WEIGHT PRICE HEAD

LIVE STEER: 1479 \$164.90 51,102 LIVE HEIFER: 1336 \$164.80 21,141 DRESSED STEER 920 \$264.37 14,953 DRESSED HEIFER: 837 \$264.29 5,077

USDA POSTED SUMMARY CATTLE PRICES ON 03/07/2023

IA/MN – CASH – 162.00 ON 127 STEERS WEIGHING 1435 POUNDS NO REPORTABLE TRADE

- NE CASH NO REPORTABLE TRADE DRESSED – NO REPORTABLE TRADE
- KS CASH NO REPORTABLE TRADE DRESSED NO REPORTABLE TRADE

TX/OK/NM CASH – NO REPORTABLE TRADE DRESSED – NO REPORTABLE TRADE.

CO - **NOT REPORTED DUE TO CONFIDENTIALITY**

ADMIS.com | 312.242.7000 | Chicago | New York | London | Hong Kong | Singapore | Taipei | Shanghai

NATIONAL WEEKLY DIRECT BEEF TYPE PRICE DISTRIBUTION USDA WEIGHTED AVERAGE PRICE

HTTPS://MYMARKETNEWS.AMS.USDA.GOV/VIEWREPORT/3492

JUNE 2023 LIVE CATTLE/JUNE 2023 LEAN HOGS - CATTLE CONTINUE GAINING ON HOGS



APRIL 2023/JUNE 2023 LIVE CATTLE SPREAD - BULL SPREAD WIDENING



APRIL 2023 LIVE CATTLE - VOLUME AT 27478 RESISTANCE AT 167.25 SUPPORT AT 164.65

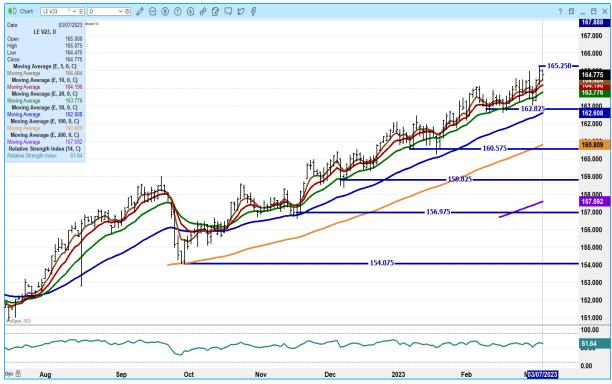


ADMIS.com | 312.242.7000 | Chicago | New York | London | Hong Kong | Singapore | Taipei | Shanghai

JUNE 2023 LIVE CATTLE - VOLUME AT 27545 RESISTANCE AT 161.90 SUPPORT AT 160.25



OCT 2023 LIVE CATTLE - VOL AT 6736 RESISTANCE AT 165.25 SUPPORT AT 16445 TO 163.75



ADMIS.com | 312.242.7000 | Chicago | New York | London | Hong Kong | Singapore | Taipei | Shanghai

FEEDER CATTLE

CME FEEDER INDEX ON 03/06/2023 WAS \$188.04 UP 83 CENTS FROM PREVIOUS DAY – UPDATED ON MORNING REPORT

MARCH 2023 FEEDER CATTLE FUTURES SETTLED ON 03/07/2023 AT \$192.12

OKLAHOMA NATIONAL STOCKYARDS FEEDER CATTLE - OKLAHOMA CITY, OK MARCH 6,2023

COMPARED TO LAST WEEK: FEEDER STEERS 2.00-5.00 HIGHER, STOCKER STEERS UP TO 8.00 HIGHER. FEEDER HEIFERS STEADY TO 2.00 HIGHER. STEER CALVES 1.00-5.00 HIGHER, INSTANCE TO 20.00 HIGHER ON 400-500 LBS. HEIFER CALVES MOSTLY STEADY TO 3.00 HIGHER. MARCH WHEAT RUN IS IN FULL SWING AND DEMAND IS VERY GOOD. SO FAR SUPPLY IS NOT VERY TYPICAL OF A MARCH RUN WITH NUMBERS OF TRUE FEEDER CATTLE LIMITED. CATTLE FUTURES HIGHER AS GRAIN FUTURES TRADED IN THE RED. QUALITY AVERAGE, FEW ATTRACTIVE. SUPPLY INCLUDED: 100% FEEDER CATTLE (59% STEERS, 40% HEIFERS, 1% BULLS). FEEDER CATTLE SUPPLY OVER 600 LBS WAS 52%

NATIONAL FEEDER & STOCKER CATTLE SUMMARY - WEEK ENDING 03/04/202

RECEIPTS:	AUCTIONS	DIRECT	VIDEO/INTERNET	TOTAL
THIS WEEK:	209,200	42,300	41,800	293,300
LAST WEEK:	188,200	61,700	6,000	255,900
YEAR AGO:	239,700	32,700	12,600	285,000

COMPARED TO LAST WEEK, STEERS AND HEIFERS SOLD 2.00 TO 6.00 HIGHER. GOOD TO VERY GOOD DEMAND FOR ALL WEIGHTS OF STEERS AND HEIFERS, BUT BY FAR THE BEST DEMAND IS FOR A LIGHT FLESHED STEER TO MAKE A YEARLING OUT OF. THE WEATHER MODERATED THIS WEEK AND ALLOWED CATTLE PRODUCERS TO GET THEIR...

HTTPS://WWW.AMS.USDA.GOV/MNREPORTS/SJ LS850.TXT

ADMIS.com | 312.242.7000 | Chicago | New York | London | Hong Kong | Singapore | Taipei | Shanghai





APRIL 2022 FEEDER CATTLE - RESISTANCE AT 202.00 SUPPORT AT 198.80 TO 195.25



ADMIS.com | 312.242.7000 | Chicago | New York | London | Hong Kong | Singapore | Taipei | Shanghai

MAY 2023 FEEDER CATTLE - RESISTANCE AT 207.00 SUPPORT AT 210.80 TO 200.00



SEPTEMBER 2023 FEEDER CATTLE - RESISTANCE AT 220.05 TO 222.00 SUPPORT AT 217.20 TO 216.05



ADMIS.com | 312.242.7000 | Chicago | New York | London | Hong Kong | Singapore | Taipei | Shanghai

HOGS

USDA ESTIMATED FEDERAL HOG SLAUGHTER
MARCH 07, 2023 485,000
WEEK AGO 485,000
YEAR AGO 480,000
WEEK TO DATE 946,000
SAME PERIOD LAST WEEK 967,000
SAME PERIOD LAST YEAR (ACT) 946,000

REVISED MONDAY HOG SLAUGHTER.. 461,000 PREVIOUS ESTIMATE 469,000**

CME LEAN HOG INDEX ON 03/03/2023 WAS \$78.91 UP 20 CENTS FROM PREVIOUS DAY

CME PORK CUTOUT INDEX 03/06/2023 AT 85.67 UP 27 CENTS FROM PREVIOUS DAY

THE CME LEAN HOG INDEX IS MINUS 6.76 TO THE CME PORK INDEX.

Pork prices have been slowly improving but far from a bull market. Best put, they are off the lows of February. Load movement has been light.

USDA ATTACHÉ SEES CHINA PORK PRODUCTION, IMPORTS GROWING IN 2023 - REUTERS NEWS

https://www.nasdaq.com/articles/usda-attache-sees-china-pork-production-imports-growing-in-2023

NET SALES OF 31,000 MT FOR WEEK ENDING FEBRUARY 23RD WERE DOWN FROM A WEEK AGO BUT REMAIN STRONG. MEXICO TOOK 13,400MT WITH SOUTH KOREA TAKING 4,500MT, JAPAN 4300MT CHINA WAS OUT

FOR WEEK ENDING FEBRUARY 16, 2023 NET EXPORTS WERE 51,900 MT.

PORK REPORT FOB PLANT - NEGOTIATED SALES

Based on negotiated prices and volume of pork cuts delivered within 14 days and on average industry cutting yields. Calculations for 215 lb. Pork Carcass. 55-56% lean, 0.55"-0.70" BF Last Rib

LOADS PORK CUTS: 271.28

LOADS TRIM/PROCESS PORK: 40.70

ADMIS.com | 312.242.7000 | Chicago | New York | London | Hong Kong | Singapore | Taipei | Shanghai

2:00 PM	LOADS	CARCASS	LOIN	BUTT	PIC	RIB	HAM	BELLY
03/07/2023	311.98	87.02	83.96	104.81	69.44	118.52	87.28	102.68
CHANGE:		-0.31	-2.38	-0.73	0.19	-0.48	1.55	-0.12
FIVE DAY AVERAGE		86.24	84.87	104.26	69.02	116.92	85.72	100.73
11:00 AM	LOADS	CARCASS	LOIN	BUTT	PIC	RIB	HAM	BELLY
03/07/2023	182.73	87.74	85.65	104.56	70.44	118.68	87.84	103.09
CHANGE:		0.41	-0.69	-0.98	1.19	-0.32	2.11	0.29
FIVE DAY AVERAGE		86.38	85.21	104.21	69.22	116.95	85.83	100.81
2:00 PM	LOADS	CARCASS	LOIN	BUTT	PIC	RIB	HAM	BELLY
03/06/2023	264.42	87.33	86.34	105.54	69.25	119.00	85.73	102.80
CHANGE:		1.76	1.94	2.92	-2.14	3.22	0.22	4.63
FIVE DAY AVERAGE		85.71	84.96	103.73	68.65	115.97	84.90	99.40

**DAILY DIRECT AFTERNOON HOG REPORT - PLANT DELIVERED PURCHASE MARCH 07, 2023

https://www.ams.usda.gov/sites/default/files/media/LMRSwineReportingHandout.pdf

National Negotiated Carcass Price

Head Count: 13,340 Lowest price: 71.00 Highest price: 80.00 Weighted Average 78.47

Change from Previous Day 0.56 higher

Other Market Formula (Carcass)

Head Count: 23,061 Lowest Base Price: 76.13 Highest Base Price: 90.81 Weighted Average Price: 81.51

Swine/Pork Market Formula (Carcass)

Head Count 137,578 Lowest base price: 69.22 Highest Base Price: 82.79 Weighted Average Price 77.86

Other Purchase Arrangement (Carcass)

HEAD COUNT: 73,388 Lowest base price: 73.71 Highest base price: 110.69 Weighted Average Price: 83.70

ADMIS.com | 312.242.7000 | Chicago | New York | London | Hong Kong | Singapore | Taipei | Shanghai

**NATIONAL DAILY DIRECT HOG PRIOR DAY REPORT - SLAUGHTERED SWINE https://www.ams.usda.gov/mnreports/ams_2511.pdf

SLAUGHTER DATA FOR MARCH 6, 2023

**PRODUCER SOLD:

HEAD COUNT 216,864 AVERAGE LIVE WEIGHT 284.92 AVERAGE CARCASS WEIGHT 213.01

PACKER SOLD:

HEAD COUNT 30,921 AVERAGE LIVE WEIGHT 289.96

AVERAGE CARCASS WEIGHT 217.44

PACKER OWNED:

HEAD COUNT 177,809

AVERAGE LIVE WEIGHT 294.59

AVERAGE CARCASS WEIGHT 222.24

APRIL 2023/JUNE LEAN HOG 2023 SPREAD - CORRECTING WIDE BEAR SPREAD

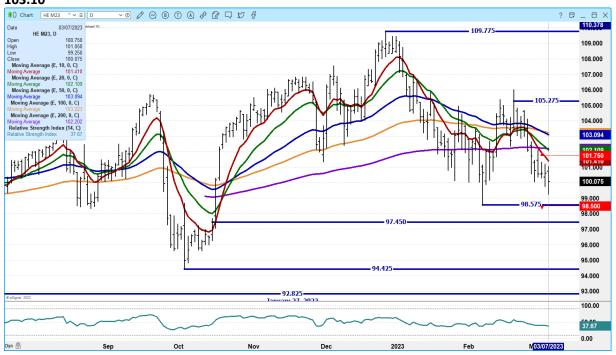


ADMIS.com | 312.242.7000 | Chicago | New York | London | Hong Kong | Singapore | Taipei | Shanghai

APRIL 2023 LEAN HOGS – VOL AT 33,177 ACTIVE SUPPORT AT 81,27 RESISTANCE AT 84.90 TO 85.35

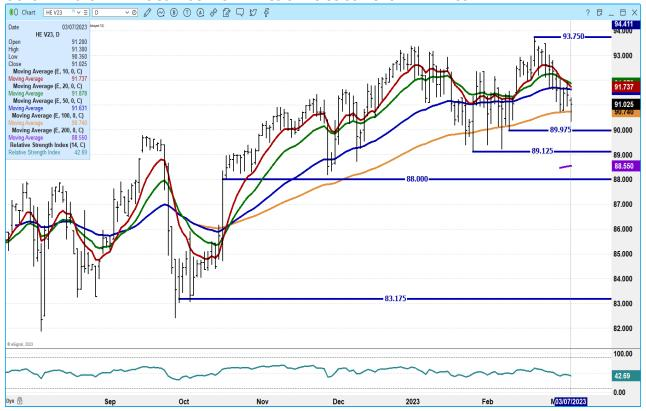


JUNE 2023 LEAN HOGS - VOLUME AT 22705 SUPPORT AT 98,50 TO 97.45 RESISTANCE AT 101.45 TO 103.10



ADMIS.com | 312.242.7000 | Chicago | New York | London | Hong Kong | Singapore | Taipei | Shanghai

OCTOBER 2023 LEAN HOGS - SUPPORT AT 89.97 TO 88.55 VOLUME AT 4183



ALL CHARTS FROM ESIGNAL INTERACTIVE, INC.

Christopher Lehner

chris.lehner@admis.com 312 242 7942 913.787.6804

ADMIS.com | 312.242.7000 | Chicago | New York | London | Hong Kong | Singapore | Taipei | Shanghai