

Daily Futures Market Commentary Livestock Outlook

# THURSDAY MORNING DECEMBER 29, 2022 LIVESTOCK REPORT Chris Lehner, Senior Livestock Analyst | 312.242.7942 | chris.lehner@admis.com

# CATTLE

DECEMBER 28, 2022	128,000				
WEEK AGO	122,000				
YEAR AGO	118,000				
WEEK TO DATE (EST)	262,000				
SAME PERIOD LAST WEEK	346,000				
SAME PERIOD LAST YEAR (ACT)	352,000				

BOXED BEEF 2:00 PM	CHOICE	SELECT	
CURRENT CUTOUT VALUES:	279.41	247.28	
CHANGE FROM PRIOR DAY:	(0.63)	1.64	
CHOICE/SELECT SPREAD:	32	.13	
TOTAL LOAD COUNT (CUTS, TRIMMINGS, GRINDS)	102		
5 DAY SIMPLE AVERAGE:	269.42	240.62	

# CME BOXED BEEF INDEX ON 12/27/2022 WAS 262.00 UP .18 FROM PREVIOUS DAY

 _
 _

2:00 PM DECEMBER 28, 2022		
PRIMAL RIB	543.81	360.24
PRIMAL CHUCK	222.97	217.53
PRIMAL ROUND	216.52	216.50
PRIMAL LOIN	358.16	313.83
PRIMAL BRISKET	206.26	201.36
PRIMAL SHORT PLATE	165.59	165.59
PRIMAL FLANK	147.38	149.54

#### ADMIS.com | 312.242.7000 | Chicago | New York | London | Hong Kong | Singapore | Taipei | Shanghai

2:00 PM	DECEME	BER 27,	2022					
PRIMAL	RIB					548.48		353.79
PRIMAL	СНИСК					224.94		216.66
PRIMAL	ROUND					216.26		216.67
PRIMAL	LOIN					357.48		309.91
PRIMAL	BRISKET					201.61		205.25
PRIMAL	SHORT P	LATE				165.81		165.81
PRIMAL	FLANK					145.09		147.99
======	======	======	=====	==				
LOAD CO	OUNT AN	D CUTO	DUT V	ALUE S	UMMARY			
Date	Choice	Select	Trim	Grinds	Total	600-900	600-900	
12/27	42	21	4	11	78	280.04	245.64	
12/23	46	6	4	18	73	271.95	245.47	
12/22	65	15	4	7	91	265.21	241.81	
12/21	65	21	7	25	118	264.86	236.29	

### 

19

62

FOB Plant basis negotiated sales for delivery within 0-21 day period. Prior days sales after 1:30pm are included

265.05

233.90

107

Choice Cuts	52.74 loads	2,109,567 pounds
Select Cuts	22.43 loads	897,041 pounds
Trimmings	9.26 loads	370,589 pounds
Ground Beef	17.20 loads	688,038 pounds

12

15

========

12/20

Friday, December 30, 2022 is the Last Trading Day for December 2022 Live Cattle

### **DECEMBER 2022 LIVE CATTLE DELIVERIES**

DELIVERY NOTICE SERVED – DECEMBER 2022 - LIVE CATTLE DATE 12/28/22 SETTLEMENT: \$157.45 OLDEST LONG – 06/22/22 AT \$146.57

0 DELEVERIES ON 12/28/2022

FIRM # FIRM NAME DEL REC YARD LOCATION

#### ADMIS.com | 312.242.7000 | Chicago | New York | London | Hong Kong | Singapore | Taipei | Shanghai

So far, after a friendly COF report traders are doing little with the news and probably won't. They were expecting more bullish news than the report gave them and more importantly this week traders aren't going to put on new positions with a long weekend and a new year. Big traders are out of the market. It will be interesting to see if fund traders are again active after the new year as they were a year ago.

Placements down 2% isn't much to write home about. One reason, the November 2021 report had placements up 4% from 2020. Kill won't be much less and with the U.S. bringing in Canadian cattle and importing more beef, 2% fewer placements may not be noticeable. Throughout 2022 slaughter increased up to the last few weeks of December and dropped with feedlots holding cattle and packers not pushing for larger kills.

Unless exports increase, look for beef prices to fall back. Packers do a good job controlling slaughter and barring any surprises in beef demand, they will continue to control slaughter in the weeks to come.

Net export sales last week for 2022 were 4,500 MT and for 2023 only 7,200 MT. All that can be said about beef exports is that they are bad.

#### \*\*\*\*\*\*\*\*\*\*\*\*\*

#### **GOOD REPORT ABOUT BEEF QUOTAS**

## <u>REVIEWING THE TARIFF-RATE QUOTAS FOR U.S. BEEF IMPORTS</u> – DECEMBER 1, 2022 USDA FOREIGN AGRICULTURAL SERVICE JACK BROWER

https://www.fas.usda.gov/data/reviewing-tariff-rate-quotas-us-beefimports#:~:text=The%20United%20States%20is%20the%20highest%20beef%20producer%20globally% 2C%20but,U.S.%20beef%20supply%20in%202021 December 1, 2022 | International Agricultural Trade Report

"The United States is the world's largest producer of beef and its second-largest importer. Imports mostly consist of lean trimmings used for processing into ground beef. These trimmings, which would otherwise go toward rendering or pet food, add value to the U.S. beef supply chain."

\_\_\_\_\_

National Weekly Fed Cattle Comprehensive Report December 28, 2022

As of December 28, 2022 dressed steer and heifer carcasses last week averaged 892.3 pounds down 1.9 pounds compared to previous week at 894.2 pounds . The grading percent was 83.0 % compared to previous week at 83,0%.

https://www.ams.usda.gov/mnreports/ams\_2700.pdf

#### ADMIS.com | 312.242.7000 | Chicago | New York | London | Hong Kong | Singapore | Taipei | Shanghai

\*\*\*NATIONAL DAILY DIRECT CATTLE 12/28/22

**5 DAY ACCUMULATED WEIGHTED AVG** 

	WEIGH	HEAD	
LIVE STEER:	1445	\$156.19	15,991
LIVE HEIFER:	1293	\$156.24	10,565
DRESSED STEER:	959	\$248.95	8,042
DRESSED HEIFER:	851	\$248.95	1,967

\_\_\_\_\_

USDA POSTED SUMMARY CATTLE PRICES ON 12/28/2022 \*\*STEER PRICES

- IA/MN CASH 158.00 ON 120 HEAD FOB 157.00 158.00 ON 208 HEIFERS FOB DRESSED - 248.00 - 251.50 ON 177 STEERS
- NE CASH NO REPORTABLE TRADE. DRESSED - NO REPORTABLE TRADE.
- KS CASH NO REPORTABLE TRADE. DRESSED - NO REPORTABLE TRADE.
- TX/OK/NM CASH NO REPORTABLE TRADE. DRESSED – NO REPORTABLE TRADE.
- CO \*\*NOT REPORTED DUE TO CONFIDENTIALITY\*\*

-----

NATIONAL WEEKLY DIRECT BEEF TYPE PRICE DISTRIBUTION USDA WEIGHTED AVERAGE PRICE

HTTPS://MYMARKETNEWS.AMS.USDA.GOV/VIEWREPORT/3492

#### ADMIS.com | 312.242.7000 | Chicago | New York | London | Hong Kong | Singapore | Taipei | Shanghai



APRIL 2023 LIVE CATTLE/APRIL 2023 LEAN HOGS - CATTLE SHOULD GAIN ON HOGS IN 2023





#### ADMIS.com | 312.242.7000 | Chicago | New York | London | Hong Kong | Singapore | Taipei | Shanghai

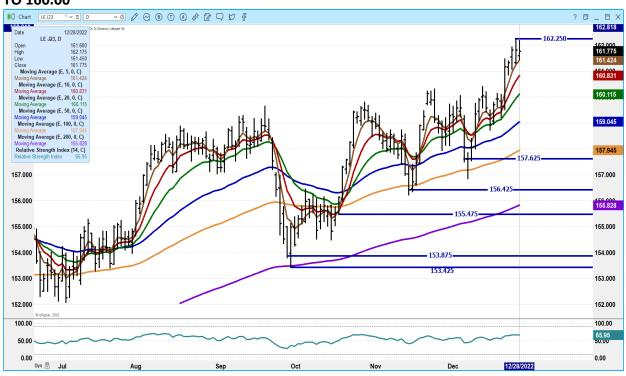


APRIL 2023/JUNE 2023 LIVE CATTLE SPREAD – APRIL PREMIUM TO JUNE IS BULL SPREAD

FEBRUARY 2022 LIVE CATTLE – VOLUME AT 17,101 RESISTANCE AT 158.50 SUPPORT AT 157.50 TO 156.25



#### ADMIS.com | 312.242.7000 | Chicago | New York | London | Hong Kong | Singapore | Taipei | Shanghai



# APRIL 2023 LIVE CATTLE – VOLUME AT 8524 RESISTANCE AT 162.25 SUPPORT AT 161.37 TO 160.00

\_\_\_\_\_

# FEEDER CATTLE

CME FEEDER INDEX ON 12/27/2022 WAS 176.08 UP 35 CENTS FROM PREVIOUS DAY -

JANUARY 2022 FEEDER CATTLE CLOSED ON DECEMBER 28, 2022 AT \$183.47

TRADERS WERE BULL SPREADING WEDNESDAY AS THEY BOUGHT MARCH AND SOLD APRIL, AND MAY. TRADE VOLUME WAS VERY LIGHT.

#### ADMIS.com | 312.242.7000 | Chicago | New York | London | Hong Kong | Singapore | Taipei | Shanghai

MARCH 2023 FEEDER CATTLE/MAY 2023 FEEDER CATTLE SPREAD – LOOK FOR MARCH TO GAIN ON MAY



MARCH 2022 FEEDER CATTLE – STAYED AS LINE CHART TO SHOW SLOW STEADY MOVE TO UP SIDE NEXT RESISTANCE AT 187.80 SUPPORT AT 185.50 TO 183.25



#### ADMIS.com | 312.242.7000 | Chicago | New York | London | Hong Kong | Singapore | Taipei | Shanghai



#### MAY 2023 FEEDER CATTLE - 193.55 RESISTANCE SUPPORT AT 191.50 TO 189.60



### LEAN HOGS

**USDA ESTIMATED FEDERAL HOG SLAUGHTER** 

DECEMBER 28, 2022	490,000
WEEK AGO	489,,000
YEAR AGO	476,000
WEEK TO DATE (EST)	509,000
SAME PERIOD LAST WEEK	968,000
SAME PERIOD LAST YEAR (ACT)	945,000

\*\*REVISED TUESDAY HOG SLAUGHTER.. 482,000\*\* PREVIOUS ESTIMATE 490,000\*\*

CME LEAN HOG INDEX ON 12/26/2022 WAS 78.60 DOWN 14 CENTS FROM PREVIOUS DAY

CME PORK CUTOUT INDEX 12/27/2022 AT 87.32 UP 68 CENTS FROM PREVIOUS DAY

CME CASH FRESH BACON INDEX ON DECEMBER 23, 2011 WAS 121.55 COMPARED TO DECEMBER 16, 2022 AT 124.17.

ADMIS.com | 312.242.7000 | Chicago | New York | London | Hong Kong | Singapore | Taipei | Shanghai

#### THE CME LEAN HOG INDEX IS MINUS 8.72 TO THE CME PORK INDEX.

There is positive news for hogs or at least packers which could help the price of hogs. The CME Pork Index is gaining on the CME Lean Hog Index. As the spread widens with pork gaining, packers margins become better. When packers make money, although they don't need to share profits, they should want to kill more hogs. At current prices for hogs, packers can pay up especially if they want to increase slaughter.

Trade volume was light to moderate on Wednesday. After, Tuesday's up move on Lean Hogs which was mostly traders spreading, on Wednesday traders that couldn't push spreads more near the open, they liquidated. There are two days to trade in 2022 and liquidation will be most of the trade.

#### EXPORTS

Last week pork net sales were big for 2022. Net sales were 58,700 MT. Likely large sales were countries meeting yearly trade quotas at end of the year. For 2023 net sales were light at 16, 100 MT. Disappointing to see Mexico take only 2500 MT for 2023. China took for 2023 4,800 MT which is also disappointing with Chinese New Year at end of January. Of course, China could buy within weeks of the celebration with fresh pork flown to China. China is supporting the market taking US offal.

\_\_\_\_\_

#### **PORK REPORT FOB PLANT - NEGOTIATED SALES**

Based on negotiated prices and volume of pork cuts delivered within 14 days and on average industry cutting yields. Calculations for 215 lb. Pork Carcass. 55-56% lean, 0.55"-0.70" BF Last Rib

LOADS PORK CUTS : 309.69 LOADS TRIM/PROCESS PORK : 31.20

2:00 PM 12/28/2022 CHANGE: FIVE DAY AVERAGE	LOADS 340.89	CARCASS 88.67 -2.25 88.57	LOIN 84.18 3.59 80.61	0.42	-4.51	RIB 119.82 0.70 117.08	HAM 85.89 -3.91 87.11	BELLY 97.41 -9.83 100.52
11:00 AM 12/28/2022 CHANGE: FIVE DAY AVERAGE	LOADS 204.82	CARCASS 90.84 -0.08 89.01	LOIN 86.13 5.54 81.00	BUTT 111.94 0.58 108.84	PIC 85.12 -3.95 88.47	0.99	HAM 88.53 -1.27 87.64	BELLY 103.15 -4.09 101.66
2:00 PM 12/27/2022 CHANGE: FIVE DAY AVERAGE	LOADS 267.93	CARCASS 90.92 -1.14 87.53	LOIN 80.59 1.08 79.31		PIC 89.07 -7.28 88.77	RIB 119.12 1.00 115.94	HAM 89.80 -0.36 86.04	BELLY 107.24 -8.03 98.97

\_\_\_\_\_

#### ADMIS.com | 312.242.7000 | Chicago | New York | London | Hong Kong | Singapore | Taipei | Shanghai

\*\*NATIONAL DAILY DIRECT HOG PRIOR DAY REPORT - SLAUGHTERED SWINE <u>HTTPS://www.ams.usda.gov/mnreports/ams\_2511.pdf</u> SLAUGHTER DATA FOR DECEMBER 27, 2022

\*\*PRODUCER SOLD: AVERAGE LIVE WEIGHT 285.51 AVERAGE CARCASS WEIGHT 214.03 HEAD COUNT 211,126

PACKER SOLD: AVERAGE LIVE WEIGHT 295.43 AVERAGE CARCASS WEIGHT 221.82 HEAD COUNT 29,975

PACKER OWNED: AVERAGE LIVE WEIGHT 292.90 AVERAGE CARCASS WEIGHT 222.10 HEAD COUNT 181,826

\*\*DAILY DIRECT AFTERNOON HOG REPORT - PLANT DELIVERED PURCHASE DECEMBER 28, 2022 https://www.ams.usda.gov/sites/default/files/media/LMRSwineReportingHandout.pdf

National Negotiated Carcass Price Lowest price: 70.00 Highest price: 80.00 Weighted Average 76.00 Change from Previous Day -1.80 lower Head Count: 9,082

Other Market Formula (Carcass) Lowest Base Price: 73.76 Highest Base Price: 105.39 Weighted Average Price: 87.03 Head Count: 28,783

Swine/Pork Market Formula (Carcass) Lowest base price: 70.65 Highest Base Price: 85.52 59Weighted Average Price 79.41 Head Count 151,433

Other Purchase Arrangement (Carcass) Lowest base price: 73.74

#### ADMIS.com | 312.242.7000 | Chicago | New York | London | Hong Kong | Singapore | Taipei | Shanghai

Highest base price: 111.28 Weighted Average Price: 86.22 HEAD COUNT: 75,359



# FEBRUARY 2023/APRIL 2023 LEAN HOG SPREAD – STILL WIDE MINUS 3.00 NORMAL FOR BEAR SPREAD.

APRIL 2023/JUNE LEAN HOG 2023 SPREAD – SPREAD WAS TOO FAR OUT, NOW CORRECTING NORMALLY SPREAD AT 10.00

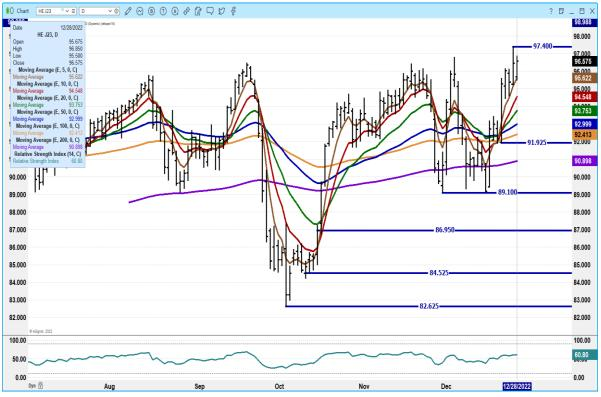


#### ADMIS.com | 312.242.7000 | Chicago | New York | London | Hong Kong | Singapore | Taipei | Shanghai



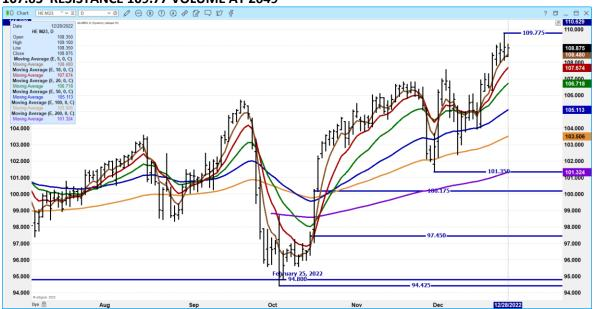
FEBRUARY 2022 LEAN HOGS - VOLUME AT 18104 RESISTANCE AT 91.80 TO 93.32 SUPPORT AT 89.35 TO 88.00

APRIL 2022 LEAN HOGS - VOLUME AT 6965 RESISTANCE AT 97.40 SUPPORT AT 95.60 TO 94.50



#### ADMIS.com | 312.242.7000 | Chicago | New York | London | Hong Kong | Singapore | Taipei | Shanghai

# JUNE 2023 LEAN HOGS – HUGGING THE 5 DAY MOVING AVERAGE AS SUPPORT NEXT SUPPORT AT 107.65 RESISTANCE 109.77 VOLUME AT 2649



\_\_\_\_\_

CHARTS FROM ESIGNAL INTERACTIVE, INC.

Christopher Lehner chris.lehner@admis.com 312 242 7942 913.787.6804

#### ADMIS.com | 312.242.7000 | Chicago | New York | London | Hong Kong | Singapore | Taipei | Shanghai