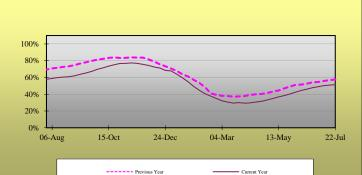
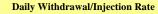
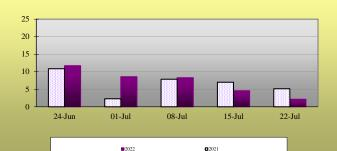
Archer Financial Services

Weekly Natural Gas Report												
EIA STATISTICS ¹												
	REPORTED GAS IN STORAGE DAILY WITHDRAWAL/INJECTION									NJECTION		
Week						2022	Week	2021	Week		Week	
Ending	South Central ²	East ³	Midwest ⁴	Mountain ⁵	Pacific ⁶	Total	Change	Total	Change	2022	Change	2021
1-Jul	890	482	562	138	240	2311	60	2574	16	8.57	(3.14)	2.29
8-Jul	890	501	586	143	249	2369	58	2629	55	8.29	(0.29)	7.86
15-Jul	874	521	608	144	253	2401	32	2678	49	4.57	(3.71)	7.00
22-Jul-22	862	532	625	144	253	2416	15	2714	36	2.14	(2.43)	5.14
29-Jul								2727	13			1.86
5-Aug								2776	49			7.00
12-Aug								2822	46			6.57



Total Working Gas Design Capacity Utilization⁷





RIG COUNTS ⁸										
Producing:	Oil	Natural Gas	Misc.	US Total	Percentage Oil	Percentage Gas				
Latest Week	599	155	4	758	79.0%	20.4%				
Prior Week	599	153	4	756	79.2%	20.2%				
Year Ago	387	104	0	491	78.8%	21.2%				
COOLING DEGREE DAY SUMMARY ⁹										

 	~		~	 ~ .		~	~~		
-		•		 	~ ~	× ·		000	•

For the week ending 23-Jul-2022								
	Latest		Percent of					
City	Week	Normal	Normal					
BOSTON	115	68	169.1%					
NEW YORK	139	91	152.7%					
WASHINGTON	135	105	128.6%					
CHICAGO	97	67	144.8%					
MINNEAPOLIS	112	63	177.8%					
DALLAS	204	141	144.7%					
OKLAHOMA CITY	169	122	138.5%					
DENVER	123	63	195.2%					
SEATTLE	15	14	107.1%					

¹ Statistics as reported by the Energy Information Agency. All figures in Billions of Cubic Feet unless otherwise noted.

² South Central region includes TX, OK, KS, LA, MS and AL

³ East region includes all Atlantic Coast states, including OH, PA, VT, and WV

⁴ Midwest region includes MN, IA, MO, WI, IL, MI, IN, KY and TN

 $^{\rm 5}$ Mountain region includes ID, NV, MT, WY, UT, AZ, ND, SD, NE, CO, and NM

⁶ Pacific region includes WA, OR, and CA

⁷ Reported Gas in Storage as a percentage of Working Gas Design Capacity. For explanation of Working Gas Design Capacity see: www.cia.gov/naturalgas/storagecapacity/

⁸ As Reported By Baker-Hughes. Miscellaneous includes wells drilling for both Oil and Gas.

⁹ Heating Degree Days given during winter months, Cooling Degree Days over Summer months. Changeover is as appropriate.

The information and comments contained herein are provided as general commentary of market conditions and are not and should not be interpreted as trading advice or recommendation. The information and comments contained herein are not and should not be interpreted to be predictive of any future market event or condition. The information and comments contained herein is provided by ADM Investor Services, Inc. and not Archer Daniels Midland Company. Copyright © ADM Investor Services, Inc.