



MONDAY MORNING NOVEMBER 1, 2021 LIVESTOCK REPORT

Chris Lehner, Senior Livestock Analyst | 312.242.7942 | chris.lehner@admis.com

CATTLE

OCTOBER 29 2021 120,000

WEEK AGO 112,000

YEAR AGO 115,000

SATURDAY 10/30/2020 60,000- A WEEK AGO 67,000, YEAR AGO 61,000

WEEK TO DATE (EST) 668,000

SAME PERIOD LAST WEEK (EST) 661,000

SAME PERIOD LAST YEAR (ACT) 640,000

2021 YEAR TO DATE 27,603,000

2020 YEAR TO DATE 26,756,000

PERCENT CHANGE YEAR TO DATE +3.2%

=========

BOXED BEEF FINAL CHOICE SELECT CURRENT CUTOUT VALUES: 285.72 263.37 CHANGE FROM PRIOR DAY: 0.83 0.73 CHOICE/SELECT SPREAD: 22.35

TOTAL LOAD COUNT (CUTS, TRIMMINGS, GRINDS) 113

5 DAY SIMPLE AVERAGE: 283.63 262.63

PREVIOUS WEEKS CLOSE 10/22/2021

BOXED BEEF FINAL CHOICE SELECT CURRENT CUTOUT VALUES: 281.82 263.11

ADMIS.com | 312.242.7000 | Chicago | New York | London | Hong Kong | Singapore | Taipei | Shanghai

CME BOXED BEEF INDEX FOR 10/28/2021 WAS AT 277.51 UP 51 CENTS FROM PREVIOUS DAY CME BOXED BEEF INDEX FOR 10/21/2021 WAS AT 276.07

FINAL OCTOBER 29, 2021							
PRIMAL RIB	497.78	417.64					
PRIMAL CHUCK	235.56	229.34					
PRIMAL ROUND	254.69	242.93					
PRIMAL LOIN	339.44	301.11					
PRIMAL BRISKET	254.44	242.79					
PRIMAL SHORT PLATE	175.07	175.07					
PRIMAL FLANK	154.22	153.50					
FINAL OCTOBER 22, 2021 PREVIOUS WEEK							
PRIMAL RIB	483.31	396.01					
PRIMAL CHUCK	230.54	229.20					
PRIMAL ROUND	251.51	248.78					
PRIMAL LOIN	337.50	304.40					
PRIMAL BRISKET	252.90	241.37					
PRIMAL SHORT PLATE	180.30	180.30					
PRIMAL FLANK	155.90	151.82					
=======================================							
LOAD COUNT AND CUTOUT VALUE SUMMARY							
	CHOICE	SELECT					
Date Choice Select Trim Grinds Total	600-900	600-900					
10/28 77 22 14 18 130	284.89	262.64					
10/27 88 45 8 21 162	283.63	261.69					
10/26 49 31 25 31 136	284.76	262.54					

136

22

19

34

8

11

12

70

52

10/25

10/22

NATIONAL BOXED BEEF CUTS - NEGOTIATED SALES FOB Plant basis negotiated sales for delivery within 0-21-day period. Prior days sales after 1:30pm are included. CURRET VOLUME - (one load equals 40,000 pounds)

91 FRIDAY 281.82

283.04

263.19

263.11 FRIDAY

Choice Cuts 68.73 loads 2,749,359 pounds Select Cuts 22.89 loads 915,506 pounds Trimmings 12.20 loads 488,008 pounds Ground Beef 9.23 loads 369,396 pounds

ADMIS.com | 312.242.7000 | Chicago | New York | London | Hong Kong | Singapore | Taipei | Shanghai

DELIVERY NOTICE SERVED - OCTOBER 2021 - LIVE CATTLE

SETTLEMENT: OCTOBER 29, 2021 - \$127.37

OLDEST LONG: NOT APPLICABLE

26 DELIEVERS 10/29/21

FIRM NAME	DEL	REC
R.J.O'BRIEN ASSOC	7	
STONEX FIN INC	1	
PHILLIP CAPITAL INC	5	
	R.J.O'BRIEN ASSOC STONEX FIN INC	R.J.O'BRIEN ASSOC 7 STONEX FIN INC 1

905 ADM INVESTOR SERVICE 13

TULIA 12 HEIFERS 2ND RETENDER 1 STEER 2ND RETENDER
12 HEIFERS 2ND DEENAND 1 STEER 2ND DEMAND

========

President of Brazil announced negations with Chinese are in final stages and Brazil will begin to move beef to China before the end of November.

Going forward into the end of the year, cash and futures will depend on if there are enough cattle to meet the demand of the daily meat buyers. Beef is in the "holiday" mode. So far, over the past week the demand for beef has increased. But will beef demand be like a year ago when buyers were active or do they have enough beef. Will cash selling feedlots be able to make packers pay up or do packers have enough cattle booked to meet demand. Demand for beef is strong with best strength on primal rib sections.

Big kill this week estimated at 668,000 head, up 7000 head from a week ago and up 28,000 head from last year. Choice boxed beef at noon Friday compared to a week ago was up \$4.19. The cash cattle market was up \$1.00 to \$2.00. Over all not a bad week. Demand for beef is strong with best strength on primal rib sections.

DECEMBER 2021 LIVE CATTLE – UP .95
FEBRUARY 2022 LIVE CATTLE – UP .72
APRIL 2022 LIVE CATTLE – UP .67
JUNE 2022 LIVE CATTLE – UP .47

Next week the trading in November without a spot month, speculators can trade any direction. Trade can move with the cash market or move opposite of the cash market. November is when speculators decide market direction.

OCTOBER 26, 2021 dressed steer and heifer weights were 885.7 compared to previous week at 885.4 up .3 pounds. Grading percent was 79.2% down 1% compared to previous week at 80.2%. Grade of

ADMIS.com | 312.242.7000 | Chicago | New York | London | Hong Kong | Singapore | Taipei | Shanghai

<u>79.2% is low.</u> It could be due to feedlots pushing less high cost grain or feedlots especially in the Southwest where packers are paying the same price for loads with just 35% Choice to Select to loads with 80% or more. The average grade of 79.2% shows why packers are paying a premium for Midwest cattle over Southwest cattle.

https://www.ams.usda.gov/mnreports/ams_2700.pdf

USDA POSTED SUMMARY CATTLE PRICES ON 10/29/2021

IA/MN – CASH – 128.00 ON 159 HEAD OF HEIFERS WEIGHING 1275 POUNDS 126.00 ON 177 HEAD OF MIXED LOADS OF STEERS AND HEIFERS DRESSED - 200.00 ON 123 HEAD OF STEERS DELIVERED

NE – CASH - 126.00 – 0N 80 HEAD MIXED STEERS AND HEIFERS DRESSED – NO REPORTABLE TRADE.

KS – CASH - 126.00 ON 117 HEAD MIXED LOADS STEERS AND HEIFERS DRESSED – NO REPORTABLE TRADE.

TX/OK/NM - NO REPORTABLE TRADE SALES ON FRIDAY. DRESSED NO REPORTABLE TRADE.

CO – CASH **NOT REPORTED DUE TO CONFIDENTIALITY**

DRESSED **NOT REPORTED DUE TO CONFIDENTIALITY**

***National Daily Direct Cattle 10/29/21 5 day accumulated weighted avg

Weight Price Head
Live Steer: 1484 \$126.08 45,175
Live Heifer: 1321 \$125.86 22,192
Dressed Steer: 968 \$199.74 16,087
Dressed Heifer: 864 \$199.80 7,887

PREVIOUS WEEK

***National Daily Direct Cattle 10/22/21

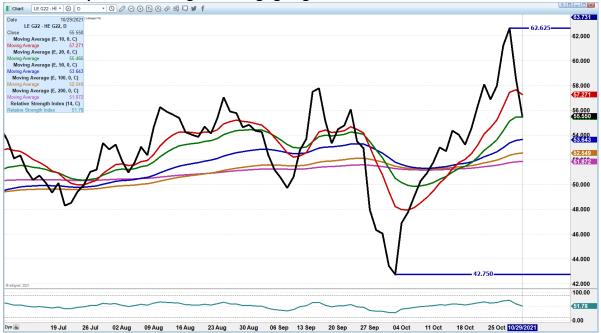
5 day accumulated weighted avg)

Weight Price Head Live Steer: 1481 \$124.40 30,293 Live Heifer: 1326 \$124.30 10,946 Dressed Steer: 960 \$195.73 12,272 Dressed Heifer: 851 \$195.96 3,744

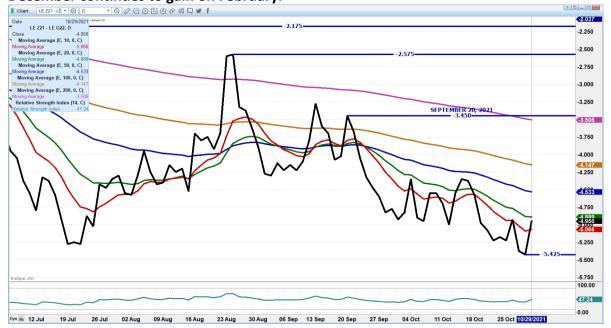
https://www.ams.usda.gov/mnreports/nw_ls410.txt

ADMIS.com | 312.242.7000 | Chicago | New York | London | Hong Kong | Singapore | Taipei | Shanghai

FEBRUARY 2022 LIVE CATTLE/FEBRUARY 2022 LEAN HOG SPREAD - After moving \$19.87 from October 1st through the 27th, spread moved lower the last two days of the month. Look for move back up where cattle gain on hogs going forward.



DECEMBER 2021/FEBRUARY 2022 LIVE CATTLE SPREAD — Presently spread is bear spread. Fewer cattle are expected in 2022. Demand for beef is now strong. Sign of strength will be if December continues to gain on February.



ADMIS.com | 312.242.7000 | Chicago | New York | London | Hong Kong | Singapore | Taipei | Shanghai

DECEMBER 2021 LIVE CATTLE – Poor close. December only 95 cents higher for the week. Support at 127.85 to 127.00 Resistance is 131.92 Volume increased Friday with 24,957

contracts



FEBRUARY 2021 LIVE CATTLE - Volume at 15561. Support 133.50 to 130.65 Resistance at 137.00 to 137.90



ADMIS.com | 312.242.7000 | Chicago | New York | London | Hong Kong | Singapore | Taipei | Shanghai

APRIL 2022 LIVE CATTLE – SUPPORT AT 136.75 TO 133.70 RESISTANCE AT 139.80 VOLUME AT 8264

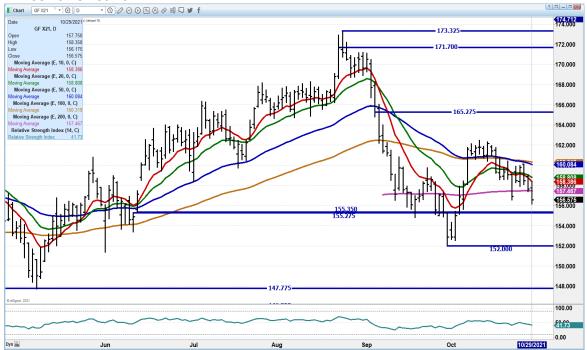


Feeder Cattle

CME FEEDER INDEX ON 10/28/2021 WAS 155.88 UP 92 FROM PREVIOUS DAY - CME FEEDER INDEX ON 10/21/2021 WAS 155.34

OCTOBER 2021 FEEDER CATTLE FUTURES SETTLED ON OCTOBER 28, 2021 \$156.67 NOVEMBER 2021 FEEDER CATTLE FUTURES SETTLED ON OCTOBER 28, 2021 \$156.57

NOVEMBER 2021 FEEDER CATTLE – DOWN 32 CENTS SUPPORT SAT 155.27 TO 152.00 RESISTANCE AT 158.40 TO 160.25



JANUARY 2022 FEEDER CATTLE - DOWN 1.32 SUPPORT AT 133.50 TO 153.12 RESISTANCE AT 158.65 TO 160.37



ADMIS.com | 312.242.7000 | Chicago | New York | London | Hong Kong | Singapore | Taipei | Shanghai

LEAN HOGS

USDA ESTIMATED FEDERAL HOG SLAUGHTER

OCTOBER 29, 2021 474,000 WEEK AGO 468,000 YEAR AGO 487,000

SATURDAY 10/30/2021 156,000, A WEEK AGO 229,000 - YEAR AGO 249,2000

WEEK TO DATE (EST) 2,551,000
SAME PERIOD LAST WEEK (EST) 2,598,000
SAME PERIOD LAST YEAR (ACT) 2,694,000
2021 YEAR TO DATE 106,181,000
2020 *YEAR TO DATE 108,338,000

PERCENT CHANGE YEAR TO DATE -2.0%

CME CASH LEAN HOG INDEX 10/27/2021 AT \$80.70 DOWN .93 FROM PREVIOUS DAY CME CASH LEAN HOG INDEX 10/20/2021 AT \$84.83

CME CASH PORK CUTOUT INDEX 10/28/2021 AT \$94.99 DOWN 65 FROM PREVIOUS DAY CME CASH PORK CUTOUT INDEX 10/21/2021 AT \$99.25

CME CASH FRESH BACON INDEX ON 10/22/2021 WAS 245.23 COMPARED TO 10/15/2021 WAS 261.63

CME PORK INDEX TO CME LEAN HOG INDEX plus 14.29

For the week the CME Lean Hog Index was down \$4.13, the CME Pork Index was down \$4.26 and negotiated cash hogs was down \$4.11. Formula and future based hog prices are down as low base price continues to see lower prices.

Exports last week were decent with exports depending on what Mexico purchases.

Slaughter has been slipping but weights have not been going down. Packers taking what hogs they need for contracted pork and daily buy and limit kill to their needs.

============

CHANGE FOR THE WEEK

DECEMBER 2021 LEAN HOGS - UP 2.75

FEBRUARY 2022 LEAN HOGS - UP 2.05

APRIL 2022 LEAN HOGS - UP 1.17

JUNE 2022 LEAN HOGS - UP 1.07

==========

ADMIS.com | 312.242.7000 | Chicago | New York | London | Hong Kong | Singapore | Taipei | Shanghai

USDA MARKET NEWS

Based on negotiated prices and volume of pork cuts delivered within 14 days and on average industry cutting yields.

Calculations for 215 lb. Pork Carcass. 55-56% lean, 0.55"-0.70" BF Last Rib NATIONAL DAILY PORK REPORT FOB PLANT - NEGOTIATED SALES

OCTOBER 29, 2021

LOADS OF PORK CUTS: 340.31 TRIM/PROCESSED PORK: 38.89

FINAL

DATE	LOADS	CARCASS	LOIN	BUTT	PIC	RIB	HAM	BELLY
10/29/2021	379.20	96.52	100.77	95.98	66.47	126.78	79.83	150.10
CHANGE:		2.52	6.79	0.98	3.94	-1.99	0.95	0.75
FIVE DAY AVERAGE		94.58	97.40	97.47	65.99	128.00	0.62	156.14
FINAL PREVIOUS	WEEK							
DATE	LOADS	CARCASS	LOIN	BUTT	PIC	RIB	HAM	BELLY
10/22/2021	381.40	98.27	100.82	103.48	66.72	124.86	75.92	163.88
CHANGE:		-0.01	5.10	6.87	-8.71	1.30	6.31	-9.55
FIVE DAY AVERAGE		98.69	99.13	100.07	72.48	125.67	66.71	177.65

NATIONAL DAILY DIRECT HOG PRIOR DAY REPORT - SLAUGHTERED SWINE

HTTPS://WWW.AMS.USDA.GOV/MNREPORTS/AMS 2511.PDF

Slaughter Data for October 28, 2021

Average live weight: 288.30 Average carcass 215.82

======

https://www.ams.usda.gov/sites/default/files/media/LMRSwineReportingHandout.pdf

DAILY DIRECT AFTERNOON HOG REPORT OCTOBER 29 2021

National Negotiated Carcass Price October 29, 2021

Lowest price: 60.00 Highest price: 64.00

Weighted Average Price 61.70

Head Count: 7,636

From Previous day 0.82 lower

National Negotiated Carcass Price October 22, 2021

Lowest price: 63.00 Highest price: 68.50

Weighted Average Price 65.63

Head Count: 6,647

ADMIS.com | 312.242.7000 | Chicago | New York | London | Hong Kong | Singapore | Taipei | Shanghai

Other Market Formula (Carcass)

Lowest Base Price 64.72 Highest base price: 96.25 Weighted Average Price: 85.79

Head Count: 84,841

Pork Market Formula (Carcass) Lowest base price: 61.92 Highest Base Price: 88.29 Weighted Average Price: 77.56

Head Count: 159,057

Other Purchase Arrangement (Carcass)

Lowest base price: 65.09 Highest base price: 98.42 Weighted Average Price: 81.26

HEAD COUNT: 64,107

FEBRUARY 2022 CATTLE/HOG SPREAD IN CATTLE SECTION - CHECK IT OUT

DECEMBER/FEBRUARY LEAN HOG SPREAD - WATCH IF SPREAD CONTINUES TO NARROW



ADMIS.com | 312.242.7000 | Chicago | New York | London | Hong Kong | Singapore | Taipei | Shanghai

DECEMBER 2021 LEAN HOGS – UP 2.75 closed above gap next resistance at 78.25 to 78.90 support at 71.47 to 65.55



FEBRUARY 2022 LEAN HOGS - UP 2.05 closed gap but closed below it Resistance at 79.50 Support at 74.05



ADMIS.com | 312.242.7000 | Chicago | New York | London | Hong Kong | Singapore | Taipei | Shanghai

JUNE 2022 LEAN HOGS - UP 1.07 resistance at 92.85 Support at 90.37 to 87.37



CHARTS FROM ESIGNAL INTERACTIVE, INC.

Christopher Lehner chris.lehner@admis.com
312 242 7942 913.787.6804