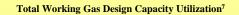
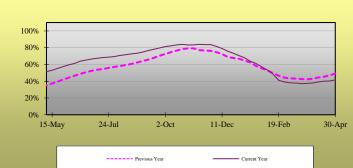
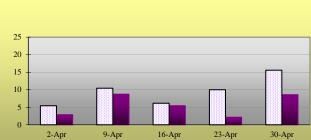
Archer Financial Services

Weekly Natural Gas Report												
EIA STATISTICS ¹												
	REPORTED GAS IN STORAGE DAILY WITHDRAWAL/INJECTIO						NJECTION					
Week						2021	Week	2020	Week		Week	
Ending	South Central ²	East ³	Midwest ⁴	Mountain ⁵	Pacific ⁶	Total	Change	Total	Change	2021	Change	2020
9-Apr	798	311	414	118	205	1845	61	2097	73	8.71	0.71	10.43
16-Apr	810	325	421	118	210	1883	38	2140	43	5.43	(3.29)	6.14
23-Apr	816	319	427	119	217	1898	15	2210	70	2.14	(3.29)	10.00
30-Apr-21	836	332	442	124	224	1958	60	2319	109	8.57	6.43	15.57
7-May								2422	103			14.71
14-May								2503	81			11.57
21-May								2612	109			15.57







2020

2021

Daily Withdrawal/Injection Rate

RIG COUNTS ⁸							
Producing:	Oil	Natural Gas	Misc.	US Total	Percentage Oil	Percentage Gas	
Latest Week	342	96	2	440	77.7%	21.8%	
Prior Week	343	94	1	438	78.3%	21.5%	
Year Ago	325	81	2	408	79.7%	19.9%	
HEATING DEGREE DAY SUMMARY ⁹							

Ear the week anding 1	May 2021

For the week ending 1-May-2021							
	Latest		Percent of				
City	Week	Normal	Normal				
BOSTON	81	89	91.0%				
NEW YORK	46	63	73.0%				
WASHINGTON	22	39	56.4%				
CHICAGO	65	90	72.2%				
MINNEAPOLIS	99	91	108.8%				
DALLAS	0	7					
OKLAHOMA CITY	6	27	22.2%				
DENVER	51	97	52.6%				
SEATTLE	65	89	73.0%				

¹ Statistics as reported by the Energy Information Agency. All figures in Billions of Cubic Feet unless otherwise noted.

² South Central region includes TX, OK, KS, LA, MS and AL

³ East region includes all Atlantic Coast states, including OH, PA, VT, and WV

⁴ Midwest region includes MN, IA, MO, WI, IL, MI, IN, KY and TN

 $^{\rm 5}$ Mountain region includes ID, NV, MT, WY, UT, AZ, ND, SD, NE, CO, and NM

⁶ Pacific region includes WA, OR, and CA

⁷ Reported Gas in Storage as a percentage of Working Gas Design Capacity. For explanation of Working Gas Design Capacity see: www.cia.gov/naturalgas/storagecapacity/

⁸ As Reported By Baker-Hughes. Miscellaneous includes wells drilling for both Oil and Gas.

⁹ Heating Degree Days given during winter months, Cooling Degree Days over Summer months. Changeover is as appropriate.

The information and comments contained herein are provided as general commentary of market conditions and are not and should not be interpreted as trading advice or recommendation. The information and comments contained herein are not and should not be interpreted to be predictive of any future market event or condition. The information and comments contained herein is provided by ADM Investor Services, Inc. and not Archer Daniels Midland Company. Copyright © ADM Investor Services, Inc.